

APVTY12C

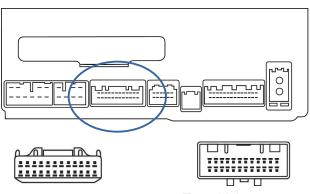
INSTALLATION MANUAL

VEHICLE SPECIFIC REVERSE CAMERA KIT

STEALTH REGISTRATION PLATE MOUNT CAMERA

When a factory ute tub has been removed and replaced with flat tray onto the back you may also lose the factory reverse camera.

This kit allows you to add a high quality CMOS NTSC reverse camera system back into the vehicle without cutting into wires or drilling.



To head unit

To vehicle connector

Disconnect the original 24 pin connector harness.

Replace the exisitng 24 pin connector with the APVTY12C connector.

Reconnect the original 24 pin connector to the APVTY12C patch wire connector

FEATURES

- Stealth registration plate mount reverse camera
- Plug & play vehicle specific harness
- Connects to the OEM headunit
- Simple DIY installation
- 90° Horizontal lens angle
- CMOS image sensor
- Parking guidelines (optional)
- Mirror image (optional)
- PAL / NTSC system (optional)
- IP67 Waterproof / dustproof

INCLUSIONS

- Registration plate mount camera
- Vehicle specific camera harness
- Product manual

TECHNICAL ASSISTANCE

If you need assistance setting up or using your Aerpro product now or in the future, call Aerpro Support.

Australia

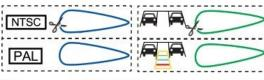
TEL: 03 - 8587 8898


FAX: 03 - 8587 8866

Mon-Fri 9am - 5pm AEST

Please retain this user guide for future reference.

Loop options	Cut	Loop
 Video system 	NTSC	PAL
Parking Lines	None	With
• Image	Front	Mirror







Scan the QR code for product information

AERPRO.COM



